TEMPTEK VACUUM LOADERS

- 5 to 19 lb.
- · Remote Mount Mini PLC Control
- Modular Design
- · 3 Models to choose from:
 - · VL-5-T
 - · VL-12-T
 - · VL-19-T

Temptek Series Vacuum Loaders provide self-contained, vacuum transfer of plastic pellets and regrinds over short distances using powerful single-phase vacuum motors. Standard models are made for flange mounting to existing bins or hoppers. Machine Mount packages provide a quick disconnect glass tube base with integrated vacuum flapper. A proportioning valve option may be easily added to any model.

- Reinforced filter disc has polyester layer to trap fines and rigid metal backing to extend filter life.
- Compressed-air blowback reduces filter clogging for less maintenance.
- Includes 15 ft. (4.6m) length of flex hose, pickup wand and hose clamps.
- · All material contact points are non-ferrous.
- Dump Valve with integrated demand level switch on standard models.
- One Year warranty (Excludes normal maintenance items.)
- MADE IN THE USA!
 Delivery by FedEx freight Included!



Micro PLC Based Control

- Complete programming and monitoring capabilities
- Graphic faceplate displays parameter value codes and provides step-by-step programming instructions
- Can be remotely located at operator level





VL-12-T



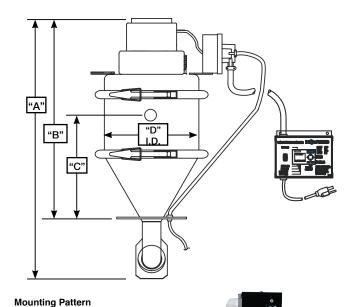
Micro PLC Control

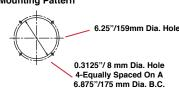
since 1989



SPECIFICATIONS

Model	VL-5-T	VL-19-T				
VOLUME	1/8 ft.3	1/3 ft.3	1/2 ft.3			
RESIN CAPACITY	5 lb.	12 lb.	19 lb.			
DISCHARGE DIAMETER	2 in.	2 in.	2 in.			
MACHINE MOUNT DISCHARGE DIAMETER	1.5 in.	1.5 in.	2in.			
**RECOMMENDED (MAX) THROUGHPUT/HR.	200 (350)	400 (600)	500 (700)			
†MAXIMUM CONVEYING DISTANCE	50 ft.	50 ft.	50 ft.			
LOAD TIME: (SECONDS)	up to 99	up to 99	up to 99			
DUMP TIME: (SECONDS)	up to 99	up to 99	up to 99			
AMPS @115V	8	13	13			
COMPRESSED AIR USAGE	.2 CFM					
DIMENSION A	23"	28"	32"			
DIMENSION B	17"	22"	26"			
DIMENSION C	5"	11" 15"				
DIMENSION D	6"	10" 10"				





Machine Mount Model Dimensions:

All models with standard 2 lb. capacity glass: Add 3" to Dimension A above.

- Resin capacity and throughput based on 38 lb./ft³ bulk density. Adding external proportioning valve reduces throughput.
- ** Max rate based on use with 10'(ft) flex hose. Recommended average rates produce optimal use and life expectancy, exceeding the maximum recommended rates will shorten motor and brush life.
- † Horizontal distance based on transporting virgin resin through tubing. Vertical travel, bends and flex hose will reduce conveying distance.

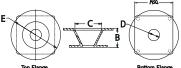
NOTE: Maximum rate based on virgin pellets from close distance.

Recommend brushes be changed every 300 hour of operation.



Proportioning Option: EPV-15T-12-T Includes wand and 10' flex hose

Machine Mount Adapter (Included with MM models)



Machine Mount Adapter Dimensions								
Model	Glass Size lb./kg	A	В	С	D	E		
VL-5-MM-T	2/.9	5	2.5	3.5	1.5	6.5		
VL-12-MM-T	2/.9	5	2.5	3.5	1.5	6.5		
VL-19-MM-T	8/3.6	6.5	2.5	3.5	2.25	6.5		

GENERAL SPECIFICATIONS - ALL MODELS

INLET DIAMETER: 1.5" O.D.
SUPPLY VOLTAGE: 115/1/50-60
PULSE DURATION: 500 milliseconds

TOTAL PULSES: 1-999 (Adjustable, dump time dependent)

AIR SERVICE: 80 PSI required



VL-5-MM-T

TEMPEK Since 1989

PRICE & PERFORMANCE... for the LONG TERM